

#### Plastic Chain Options





Plain Chain - Available in White POM, Black Antistatic, Yellow POM-Kevlar





Friction Chain - Available in White POM, Black Antistatic, and Yellow POM-Kevlar



Molded Friction Chain — Available in White PP Friction material: Gray TPE



Flocked Chain - Available in White POM Flock color: Grey



Cleated Chain - Available in White POM, Black Antistatic. Yellow POM-Kevlar Cleat height: 15mm



Roller Cleated Chain - Available in White POM Roller height: 50mm



Finger Gripper Chain - Available in White POM, Black Anti-static, Yellow POM-Kevlar

Gripper height: 13mm



Box Gripper Chain - Available in White POM, BlackAnti-static, Yellow POM-Kevlar

Gripper height: 26mm



 $\label{eq:wedge Gripper Chain} \textbf{Wedge Gripper Chain} - \textbf{Available in White POM,}$ Black Anti-static, Yellow POM-Kevlar Gripper height: 27mm

Note: Not all chain options are available for all widths. Please consult factory for more information.

#### Chain Widths & Conveyor Codes

Flextrac Series conveyor models are categorized by the width of the plastic chain on the conveyor system.

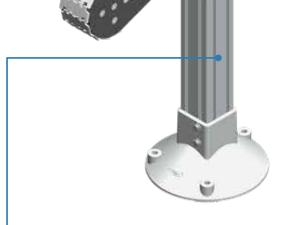
Chain Width	Code	
63mm (2.5")	MS2	
83mm (3.3")	ММЗ	<b>E</b> IIQS
140mm (5.5")	ML2	<b>E</b> IIQS
220mm (8.7")	MX2	
315mm (12.4")	MT2	<b>≣</b> ■QS
435mm (17.1")	MR2	
585mm (23.0")	MF2	

PLASTIC CHAIN TECHNOLOGY BY



#### Guide Rails

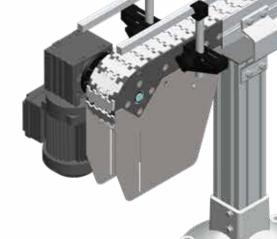
Adjustable to contain and guide any product



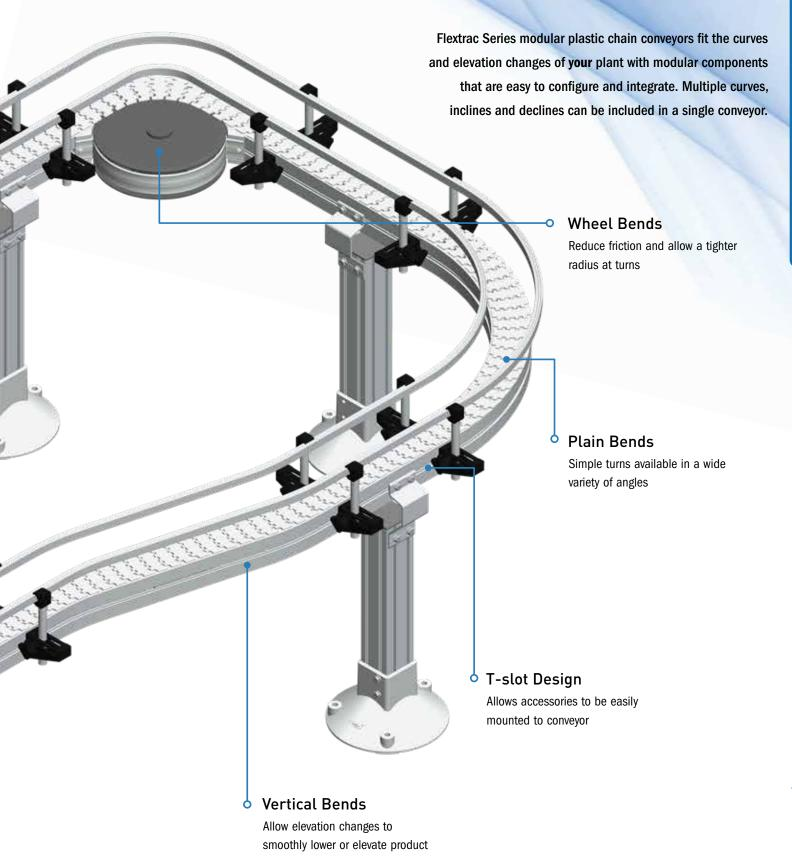
**Supports** 

A wide variety of support options

are available



## Modular Plastic Chain Conveyors



## Drive Units & Idler Ends

#### Front Drive — **Fig.**

Side mounted conveyor drive end Non-driven conveyor tail end





#### Width Compatibility

MS2	63mm (2.5")	<b>~</b>
ММЗ	83mm (3.3")	~
ML2	140mm (5.5")	<b>~</b>
MX2	220mm (8.7")	<b>~</b>
MT2	315mm (12.1")	<b>~</b>
MR2	435mm (17.1")	~
MF2	585mm (23.0")	~

#### Intermediate Drive —

Frame mounted center drive unit for applications where both ends of the conveyor need to be clear



End drive unit that allows the motor to sit underneath the conveyor, reducing the overall width of the drive end



#### Suspended Drive — Width Compatibility

MS2	63mm (2.5")	~
ММЗ	83mm (3.3")	~
ML2	140mm (5.5")	~
MX2	220mm (8.7")	
MT2	315mm (12.1")	
MR2	435mm (17.1")	
MF2	585mm (23.0")	_

#### Free Transfer Roller — **IIIOS**

Free moving rollers which support product as it is transferred through various stages of the system.



#### Driven Transfer Roller **310**

Driven rollers support the product as it is

transferred through the system. Driven transfer roller speed is approximately 10%



### **DRIVE ORIENTATION**

QUICK GUIDE



Left ↑

↑ Right

Gearmotor sold separately

## Bends

#### Horizontal Wheel Bend -

Wheel bends use a free-spinning wheel to reduce friction in a turn. They are the preferred method for turns.

**angles:** 30°, 45°, 60°, 90°, 180°



#### **Width Compatibility**

MS2	63mm (2.5")	~
ммз	83mm (3.3")	Y
ML2	140mm (5.5")	~
MX2	220mm (8.7")	<u>-</u>
MT2	315mm (12.1")	-
MR2	435mm (17.1")	_
MF2	585mm (23.0")	

#### Horizontal Plain Bend

Plain bends allow turns with a larger radius. On conveyors where multiple plain bends are used, the total of all angles cannot exceed  $180^{\circ}$ .

**arios** Angles: 90°

Additional Angles: 30°, 45°, 60°



#### **Width Compatibility**

MS2	63mm (2.5")	~
ММЗ	83mm (3.3")	~
ML2	140mm (5.5")	~
MX2	220mm (8.7")	~
MT2	315mm (12.1")	~
MR2	435mm (17.1")	~
MF2	585mm (23.0")	<b>~</b>

#### Vertical Plain Bend -

Vertical plain bends allow product to be elevated or lowered while being conveyed. On conveyors where multiple plain bends are used, the total of all angles cannot exceed 180°.

**angles:** 5°, 7°, 15°, 25°, 30°

Additional Angles:  $45^{\,\text{o}},\,90^{\,\text{o}}$ 




#### Width Compatibility

MS2	63mm (2.5")	<b>~</b>
ММЗ	83mm (3.3")	~
ML2	140mm (5.5")	~
MX2	220mm (8.7")	~
MT2*	315mm (12.1")	~
MR2*	435mm (17.1")	~
MF2*	585mm (23.0")	~

\*Available angles are 5°, 15° and 25°





# Alpines & Gripper Elevators


#### **Alpine Conveyors**

Used as a space-saving accumulation zone or for cooling/drying product. They can also be used in an offline capacity to hold product during changeovers or machinery breakdowns.





The product is gripped between two conveyors and elevated or lowered to a different level of your plant, over an aisle or to remove product from a puck.







Flextrac Series Conveyors are the ideal solution for automating everything from a single step in your production process to your entire plant

## Learn More

#### Additional Products Available from QC Conveyors®

In addition to our versatile **Flextrac Series** conveyors, we offer a variety of other products. **Automation Series** conveyors are built on a rigid aluminum frame with features designed for ease of use, while **HydroClean Series** conveyors feature an easy-to-clean sanitary design. Our **Industrial Series** includes IS125 conveyors built for heavier loads, IS175-ID conveyors with an embedded drive, and IS300 conveyors which feature a timing belt with accuracy to ±.015". Please visit our website or contact your local distributor for more information.





#### qcconveyors.com

QC Conveyors' website — **qcconveyors.com** — is your resource for the most up-to-date information about all our products.



#### Your Local Distributor

Contact us today at (513) 753-6000 to find your local distributor.



(513) 753-6000 | qcconveyors.com | Part # MKTG-FT-2001

